



Viking Festival April 28-29

Mayor Charles K. Wise Village of Ashville April 2014 ashvilleohio@ashvilleohio.gov

Executive Summary

This report provides information concerning 2013 activities involving the Mayor's Court, Police Department, Service Department, Tax Department, and the Utility Department.



July 4th June 29- July 4th

ASHVILLE VISION STATEMENT

REMEMBERING OUR RURAL HERITAGE, ASHVILLE WILL BE A VIBRANT AND FRIENDLY COMMUNITY, OFFERING AN ENHANCED QUALITY OF LIFE ACHIEVED THROUGH PLANNING, PROGRESS AND COLLABORATION.

IT WILL BE A WELCOMING PLACE WHERE PEOPLE WANT TO LIVE AND BUSINESSES PROSPER.

Contents

Executive Summary	1
Legislative/Mayor's Report	3
Mayor's Court	4-5
Police Department	6-14
Service Department	15-17
Tax Department	18-19
Utility Department	20-24

Legislative/Mayor's Report

Mayor - Charles K. Wise Email mayorwise@ashvilleohio.gov

Council Member - Glenn D. Cook Email gcook@ashvilleohio.gov

 $Council\ Member-Nelson\ Embrey$ Email nembrey@ashvilleohio.gov

Council Member - Brian Garvine Email <u>bgarvine@ashvilleohio.gov</u>

Council Member - Jim Mathers Email imathers@ashvilleohio.gov

Council Member - Keith Moore

Council Member - Tracie N. Sorvillo

Email tsorvillo@ashvilleohio.gov

Main Contact Information

Main Phone 740/983-6367 Fax 740/983-4703

Email ashvilleohio@ashvilleohio.gov

2013 Council Members









Mayor



Mayor's Court

Magistrate - Howard Mellon

Mayor's Court Bailiff - Larry Rathburn, Unit S4

Clerk of Courts - April Grube


Mayor's Court Contact Information

Main Phone 740/983-6367 Fax 740/983-4703

Email agrube@ashvilleohio.gov

The Mayor's Court Mission Statement

The Village of Ashville Mayor's Court adjudicates cases arising out of alleged violations of local ordinances and certain State laws. The Court is headed by the Magistrate, Howard Mellon, assisted by the Clerk of Court, April Grube, Bailiff, Larry Rathburn, and other Court staff. It is the Court's mission to provide efficient, fair resolution of all matters coming before it, and to ensure that all Court users are afforded ready access to the Court.



Objective: Mayor's Court has undertaken to provide the highest quality service to the public and the Village of Ashville. Our staff is dedicated to providing an environment so as to instill confidence in, and respect for, the judicial system in general, and the Village of Ashville Mayor's Court. It is the mission of the Court to ensure that due process of law and fundamental fairness are afforded to all who appear before the Court, and that customer service by the court staff is given the highest priority.

The Court will emphasize public awareness and education, through development of a more detailed website and informational brochures for users.

The Court will continue to examine, refine, and further develop, as appropriate, its procedures, so that the Court may be administered in the most efficient and businesslike manner.

Magistrate, Howard Mellon...Magistrate Mellon is a native of New York City but has been a central Ohio resident for over 35 years. He graduated from The Ohio State University College of Law in 1977 and has operated his law practice in Columbus since 1982.

Howard has served as Magistrate in Ashville since 2000 and also serves as Magistrate in several other communities in central Ohio. He has an extensive background in criminal justice and law enforcement matters and has also served as a Police Academy Instructor in Ohio.

As Village Magistrate, Howard is entitled to hear and determine prosecutions and criminal causes that are within the jurisdiction of the mayor's court. The Village Magistrate is appointed by the Mayor.

Tickets and Fines

If you receive a traffic citation from the Village of Ashville Police Department, you must take action to resolve the matter. Failure to take any action in regards to a citation could result in the suspension of your driver's license and a warrant being issued for your arrest.

If you are not required to appear in Mayor's Court, you may:

- Pay the citation in person prior to the court date during normal business hours at:
 Village of Ashville Administrative Office Building, 200 Station Street East, Ashville, Ohio 43103
- Pay the citation via U.S. Mail by signing the "Guilty Plea" on the back of the blue copy of the citation and sending it along with a check, money order or cashier's check for the amount of the fine.

Make checks payable to: Mail the signed blue copy and fine to:

Ashville Mayor's Court, Village of Ashville, PO Box 195, Ashville, Ohio 43103

Appear at Mayor's Court on the time and date listed on the citation supplement. Mayor's Court is held at:

Village of Ashville Village Council Room, 200 Station Street East, Ashville, Ohio 43103

If you are ordered into Mayor's Court, you must appear on the date and time listed on the citation supplement. Failure to appear may result in a warrant for your arrest and suspension of your driver's license.

If you did not show current proof of Financial Responsibility (vehicle insurance) and it is marked on the citation as not showing proof of insurance, you must bring in proof to cover the date and time of the citation or your license is subject to suspension by the Ohio Bureau of Motor Vehicles.



ACTIVITY REPORT Monthly 2013 & YTD Information

DATA ANALYSIS FOR ASHVILLE MAYOR'S COURT

Description - Baldwin	Jan	Feb	Mar	Apr	May	Jun	Jul	Aug	Sept	Oct	Nov	Dec	YTD Total	Ave	Mean
Computer Fund	\$65	\$65	\$75	\$70	\$40	\$80	\$75	\$110	\$95	\$40	\$25	\$25	\$765	\$63.75	\$67.50
State Retainage	\$508.50	\$434	\$562.50	\$487.50	\$300	\$600	\$525	\$862.50	\$712.50	\$337.50	\$207.50 \$	187.50	\$5,724	\$477	\$497.50
Indigent Defense	\$19.50	\$18	\$22.50	\$19.50	\$12.00	\$24.00	\$21.00	\$34.50	\$28.50	\$13.50	\$7.50	\$7.50	\$228	\$19	\$19.50
Miscellaneous Refunds	\$0.00	\$0.00	\$0.00	\$0.00	\$0.00	\$0.00	\$0.00	\$150	\$0.00	\$0.00	\$0.00	\$0.00	\$150	\$12.50	\$0.00
General Fund	\$1,260	\$1,063	\$930	\$908	\$393	\$1,161	\$1,129	\$1,218	\$994	\$404	\$420	\$400	\$10,280	\$856.67	\$962
Total Revenue	\$1,852	\$1,580	\$1,590	\$1,485	\$745	\$1,865	\$1,750	\$2,375	\$1,830	\$795	\$660	\$620	\$17,147	\$1,428.92	\$1,585
Description - UAN	Jan	Feb	Mar	Apr N	∕lay Ju	ın Ju	ıl Au	ıg Sej	pt Oct	Nov	Dec	YTDTo	otal Budg	get Ave	Mean
Court Fines Total	\$0.00	\$0.00	\$7,507	\$996	\$13 \$	955 \$0	0.00 \$0	.00 \$4,9	927 \$2	9 \$55	4 \$51	0 \$15,	491 \$20,	032 \$1,291	\$270
Mayor's Court Expense	\$801	\$589	\$1,153	\$842 \$	0.00 \$0	0.00 \$1,	586 \$7	785 \$8	866 \$73	6 \$1,70	8 \$57	5 \$9,	638 \$28,	470 \$803	\$7923
Mayor's Court Balance	(\$801)	(\$589)	\$6,354	\$154	\$13 \$	955 (\$1,5	86) (\$7	85) \$4,0	061 (\$70	5) (\$1,15	4) (\$65) \$5,	853 -\$8,	438 \$487	-\$327
Number of Cases in May	or's Co	ourt	Jan	Feb N	/lar Ap	r May	Jun	Jul .	Aug Se	ept Oct	Nov	Dec	YTD Total	Average	Mean
Traffic tickets including park	ing		13	3	6 1	12 10) 6	16	7	8	4 4	4	93	7.750	6.5
Criminal charges			0	4	1	1 1	. 2	3	0	1	0 1	1	15	1.250	1
Tax Cases			0	0	0	5 1		13	12	1 1		5	70	5.833	
Mayor's Court total cases			13	7	7 1	18 12	18	32	19	10 2	3 9	10	178	14.833	12
How Cases were Adjudic	ated		Jan	Feb N	/lar Ap	or May	Jun	Jul	Aug S	ept Oc	t Nov	Dec	YTD Total	Average	Mean
Cases dismissed			0	1	0	0 (0	0	2	0	0 0	0	3	0.250	0
Cases transferred			0	1	0	0 0	0	0	0	0	0 2	0	3	0.250	0
Guilty waivers			5	4	4	6 2	2 2	6	5	4	1 3	1	43	3.583	4
Cases appeared			8	7	2	5 9	9	15	12	8	6 3	5	89	7.417	7.5
Failed to appear (FTA)			1	0	0	1 1	L 2	7	0	2	0 6	0	20	1.667	1
Mayor's Court total cases			14	13	6 :	12 12	2 13	28	19	14	7 14	6	158	13.167	12.5

The Baldwin Group = Mayor's Court Information System baldwingroup.com





The Law is for "We the People"

Police Department

Our objective is to make you and your family safe.

Chief of Police - Douglas Clark

Sergeant - Jeffrey George, David C. Partlow, and James Zimmerman

Officers - David Campbell, Tyler DeVoe, Kevin Elliot, Justin A. Kaszycki, Donald Mayse, and Allen F. McMannis,

Auxiliary Officers

Larry Rathburn, David Conley, Richard Cutshall, Bradley Dillion, Michael Domineck, Daniel Heeters, Matthew Lausch, Daniel Mettler, Taz Newsome, Brian Petibone, Michael Schmict, Timothy Scott, Sonny Stevenson, Audre Smith, Steve Ward, and Kevin Williams



Police Department Contact Information

Main Phone 740/983-3112

Fax 740/983-3004

Dispatcher 740/474-2176

Email dclark@ashvilleohio.gov

Police Department Core Values

Integrity

Our officers are people of the highest character who hold honesty above all else and are not afraid to admit when they are in error.

Professionalism

Our officers are well trained and knowledgeable; they are prepared for the job both mentally and physically. Our officers are courteous and respectful to the people they encounter, and are always ready to take charge of any situation.

Sense of Justice

Our officers are fair and impartial, treating no one as if they are better or worse than anyone else. Our Officers will always do their best to help the victims of crime, while protecting the rights of the accused.

Duty

Each officer takes their oath of office seriously and will carry out their duties to the best of their ability, regardless of personal feelings.

Lovalty

Our officers are not only loyal to the administration and the officers appointed over them, but also to their fellow officers and the citizens they serve.

Discipline

Our officers have the ability to recognize what task needs to be done and to complete these tasks. Each officer has the willingness to be accountable for their actions and words in dealing with the public. Each officer is willing to work as a team with other officers and agencies.

Courage

Our officers know that the job is often dangerous, and they have the strength to face that danger even in the presence of fear.

2013 Auxiliary Report

During 2013 Auxiliary Officers provided almost 3,000 hours of Police Department support.

Auxiliary 2013 Education and Training:

- Active Shooter Medical Response (nine hours)
- Active Shooter hands on training using non-lethal ammunition
- "Good Guy Bad Guy" scenarios
- Taser training
- Firearms qualification

Auxiliary 2013 Support Activity:

- Viking Festival
- Special duty at Dough Boyz
- TV High School sports
- TVHS Track Meet
- TVHS Football
- July 4th Festival (including traffic control and fireworks)
- Village Chapel 5K Run/Walk
- Ashville Community Men's Club support when installing Christmas Lights along street

Auxiliary Officers Promoted

- Officer DeVoe
- Two officers were on military deployment part of the year.

Submitted by Larry Rathburn Unit S4

2013 Police Beat

- January Officer Partlow promoted to Sergeant
- February advice on Tax Season Scams
- March information about curfews
- April Texting and Driving
- May open car door responsibility
- June article on guarding against missing and exploited children
- August School Safety
- September Fire Safety and Trick and Treat Safety
- November advice on driving roads with snow
- December safety on ice

Police Department 2013 Data





MONTHLY ACTIVITY REPORT December 2013 & YTD Information

Description	Jan	Feb	Mar	Apr	May	Jun	Jul	Aug	Sep	Oct	Nov	Dec	YTD Total	Budget	Ave	Mean	Measure
General Revenue Fund Total	\$97,990	\$124,233	\$183,133	\$165,945	\$202,213	\$117,584	\$152,882	\$184,806	\$121,464	\$121,808	\$109,475	\$95,928	\$1,677,459	\$2,276,610	\$139,788	\$123,020	Dollars
Police Expense 1000-110	\$62,106	\$94,338	\$46,093	\$46,544	\$46,242	\$50,415	\$49,447	\$67,959	\$46,893	\$54,608	\$50,177	\$62,280	\$677,102	\$760,574	\$56,425	\$50,296	Dollars
Balance	\$35,884	\$29,895	\$137,040	\$119,401	\$155,971	\$67,168	\$103,435	\$116,847	\$74,571	\$67,199	\$59,298	\$33,648	\$1,000,358	\$1,516,036	\$83,363	\$70,885	Dollars
Percentage of General Fund	63.38%	75.94%	25.17%	28.05%	22.87%	42.88%	32.34%	36.77%	38.61%	44.83%	45.83%	64.92%	40.36%	33.41%	40.36%	40.88%	Percentage
Expense does not inclu	de Utility	1000-73	0-310, Ele	ctricity 1	000-130-	311, and	Telephon	e 1000-7	30-321								

Description	Jan	Feb	Mar	Apr	May	Jun	Jul	Aug	Sep	Oct	Nov	Dec	YTD Total	Average	Mean	Measure
Incident Report	43	39	55	70	68	47	62	62	81	126	97	91	841	70.08	65.00	Report
Logged Calls	2,151	2,157	2,120	2,142	1,635	1,971	1,739	1,987	1,716	1,848	1,767	1,892	23,125	1,927.08	1,931.50	Calls
Criminal Arrest/Charges	10	12	10	14	9	9	19	6	8	19	10	10	136	11.33	10.00	Files
Warrant Served/Arrests	4	2	1	0	1	4	4	1	1	1	2	0	21	1.75	1.00	Each
Traffic Citations	15	18	9	15	16	6	14	10	16	5	7	11	142	11.83	12.50	Each
Parking Tickets	3	0	0	1	0	0	2	2	0	0	1	0	9	0.75	0.00	Each
Warning Citations	23	30	32	28	27	21	32	43	23	15	24	20	318	26.50	25.50	Each
Crash Reports	10	6	5	6	8	3	7	3	4	4	1	9	66	5.50	5.50	Each
Code Violations	4	0	0	0	0	0	2	27	7	0	0	0	40	3.33	0.00	Each
Patrolled Miles	7,186	6,218	6,765	6,312	6,704	6,300	6,096	6,832	6,518	6,431	6,942	6,691	78,995	6,582.92	6,604.50	Miles
Auxiliary Hours	211	201	233	228	230	265	377	254	211	223	234	242	2,909	242.42	231.50	Hours

DEFINITIONS: *Incidents Reports (IR): Reports that contain criminal offenses as stated in the Ohio Revised Code (ORC) chapter 29, and the Codified Ordinances chapter 500.

<u>Logged Calls</u> (LC): Activities or contacts that do not require a report (court, services of court documents other

than warrants, business checks, etc.)

*Incident reports listed below:

12-1-13: An assault was reported on W. Main St.

12-2-13: Vandalism was reported on W. Main St.

12-2-13: An adult female was arrested for domestic violence.

12-3-13: A domestic disturbance was reported on Bortz St.

12-3-13: A domestic disturbance was reported on Cherry St.

12-5-13: An adult female was arrested for complicity to theft.

12-5-13: An adult male was arrested for theft.

12-5-13: An alcohol offense was reported on Wright St.

12-5-13: A domestic disturbance was reported on Bortz St.

12-7-13: A theft was reported on Scioto St.

12-7-13: An assault was reported on Harrison St.

12-8-13: A domestic disturbance was reported on W. Main St.

12-8-13: A domestic disturbance was reported on N. Long St.

12-9-13: A theft was reported on Long St.

12-10-13: A domestic disturbance was reported on N. Long St.

12-12-13: A domestic disturbance was reported on Cromley St.

12-12-13: Suspicious activity was reported on Thompson Ave.

12-12-13: Disorderly conduct was reported on Circleville Ave.

12-13-13: An adult female was arrested for OVI and drug possession.

12-14-13: An adult male was arrested for domestic violence.

12-15-13: Disturbing the peace was reported on Long St.

12-18-13: Suspicious activity was reported on Kildow Ct.

12-18-13: Suspicious activity was reported on St. Rt. 752.

12-19-13: A theft was reported on Wright St.

12-20-13: A theft was reported on Lexington Ave.

12-20-13: An adult male was arrested for drug possession.

12-21-13: A theft was reported on East St.

12-21-13: Vandalism was reported on Long St.

12-21-13: A assault was reported on Circleville Ave.

12-21-13: Harassment was reported on W. Main St.

12-22-13: An adult male was arrested for OVI.

12-22-13: Vandalism was reported on Brenton Dr.

12-24-13: A domestic disturbance was reported on N. Long St.

12-25-13: An animal complaint was reported on N. Long St.

12-26-13: A sexual assault was reported on Long St.

12-27-13: A domestic disturbance was reported on Cromley St.

12-27-13: An adult male was arrested for domestic violence.

12-27-13: A firearms complaint was reported on Plum St.

12-27-13: An adult male was arrested for domestic violence.

12-28-13: An adult male was charged with disturbing the peace.

12-31-13: A domestic disturbance was reported on N. Long St.

A domostic disturbance was reported on E

DEFINITIONS: *Incidents Reports (IR): Reports that contain criminal offenses as stated in the Ohio Revised Code (ORC) chapter 29, and the Codified Ordinances chapter 500.

<u>Logged Calls</u> (LC): Activities or contacts that do not require a report (court, services of court documents other than warrants, business checks, etc.)

*Incident reports listed below:

		11-13-13:	A domestic disturbance was reported on E.
11-1-13:	An adult male was arrested on a warrant.	,	South St.
11-1-13:	A theft was reported on W. Main St.	11-16-13:	A domestic disturbance was reported on St.
11-1-13:	A neighbor dispute was reported on N. Long St.		Rt. 752.
11-5-13:	A juvenile male was charged with disorderly conduct and curfew violation.	11-17-13:	A domestic disturbance was reported on Randolph St.
11-6-13:	An adult was charged with drug possession.	11-18-13:	Harassment was reported on E. Station St.
11-6-13:	Harassment was reported on W. Main St.	11-19-13:	An adult male was arrested on a warrant.
11-7-13:	A juvenile female was charged with disorderly	11-19-13:	A theft was reported on W. Main St.
	conduct.	11-20-13:	A domestic disturbance was reported on
11-7-13:	An adult male was arrested for endangering		Ashton Dr.
	children.	11-23-13:	An alcohol offense was reported on Powell St.
11-7-13:	Prowlers were reported on Miller Ave.	11-24-13:	A fight was reported on Cromley St.
11-8-13:	Harassment was reported on Cromley St.	11-24-13:	An adult female was arrested for assault.
11-9-13:	Two adult males were arrested for domestic violence.	11-25-13:	A domestic disturbance was reported on Wright St.
11-10-13:	A theft was reported on South St.	11-27-13:	A domestic disturbance was reported on
11-11-13:	A juvenile male was charged with menacing.		Thompson Ave.
11-12-13:	A sexual assault was reported on St. Rt. 752.	11-28-13:	A domestic disturbance was reported on
11-12-13:	Bad checks were reported on E. Main St.		Cherry St.
		11-29-13:	A theft was reported on Church St.

DEFINITIONS: *Incidents Reports (IR): Reports that contain criminal offenses as stated in the Ohio Revised Code (ORC) chapter 29, and the Codified Ordinances chapter 500.

Logged Calls (LC): Activities or contacts that do not require a report (court, services of court documents other than warrants, business checks, etc.)

*Incident reports listed below:

- 10-2-13: A drug offense was reported on Circleville Ave.
- 10-2-13: An adult female was arrested on a warrant.
- 10-2-13: Three juvenile males were charged with theft.
- 10-2-13: A theft was reported on Lexington Ave.
- 10-2-13: Menacing was reported on Powell St.
- 10-3-13: Passing bad checks was reported on Collins Dr.
- 10-3-13: A domestic disturbance was reported on N. Long St.
- 10-4-13: A theft was reported on Madison Ave.
- 10-4-13: A theft was reported on Cromley St.
- 10-5-13: A burglary/B&E was reported on Long St.
- 10-16-13: An adult female was charged with domestic violence.
- 10-16-13: An adult male was arrested for domestic violence.
- 10-17-13: Vandalism was reported on Station St.
- 10-18-13: A domestic disturbance was reported on W. Main St.
- 10-19-13: An adult male was arrested for persistent disorderly conduct while intoxicated.
- 10-19-13: A theft was reported on Hedges St.
- 10-19-13: A juvenile male was charged with domestic violence.

- 10-21-13: A theft was reported on E. Main St.
- 10-21-13: Menacing was reported on Hawthorne Dr.
- 10-22-13: A juvenile male was charged with disorderly conduct.
- 10-22-13: Vandalism was reported on Cromley St.
- 10-23-13: A theft was reported on Jefferson Ave.
- 10-24-13: Menacing was reported on Hawthorne Dr.
- 10-24-13: A domestic disturbance was reported on Miller Ave.
- 10-25-13: A theft was reported on Miller Ave.
- 10-25-13: An adult male was arrested for OVI.
- 10-27-13: A drug offense was reported on Long St.
- 10-27-13: A neighbor dispute was reported on Miller Ave.
- 10-29-13: A neighbor dispute was reported on Ashton Dr.
- 10-30-13: An adult male was charged with domestic violence.
- 10-31-13: A drug offense was reported on Miller Ave.
- 10-31-13: A theft was reported on Jefferson Ave.
- 10-31-13: A domestic disturbance was reported on N. Long St.
- 10-31-13: A fight was reported on South St.

DEFINITIONS: *Incidents Reports (IR): Reports that contain criminal offenses as stated in the Ohio Revised Code (ORC) chapter 29, and the Codified Ordinances chapter 500.

Logged Calls (LC): Activities or contacts that do not require a report (court, services of court documents other

than warrants, business checks, etc.)

*Incident reports listed below:

9-2-13: An adult male was arrested for possession of drug abuse instruments.

9-2-13: A drug offense was reported on St. Rt. 752.

9-3-13: A domestic disturbance was reported on Miller Ave

9-3-13: Menacing was reported on E. Main St.

9-4-13: A theft was reported on Hedges St.

9-5-13: A theft was reported on Abby Ct.

9-5-13: A theft was reported on Jefferson Ave.

9-6-13: An attempted burglary/B&E was reported on W. Main St.

9-6-13: Identity theft was reported on Park St.

9-7-13: An adult male was arrested for assault.

9-8-13: A theft was reported on E. South St.

9-8-13: Vandalism was reported on Davidson Dr.

9-8-13: Vandalism was reported on Virginia St.

9-8-13: Grand theft was reported on E. South St.

9-8-13: A theft was reported on E. South St.

9-8-13: Vandalism was reported on Ashton Dr.

9-9-13: A domestic disturbance was reported on N. Long St.

9-9-13: A burglary/B&E was reported on Miller Ave.

9-9-13: An adult female was charged with menacing.

9-10-13: An adult male was charged with false alarms

9-11-13: Menacing was reported on Circleville Ave.
9-12-13: An adult male was arrested for domestic violence.

9-12-13: Menacing was reported on Circleville Ave.

9-12-13: A domestic disturbance was reported on Ashton Dr.

9-17-13: An adult male was charged with assault.

9-16-13: A fight was reported on Plum St.

9-18-13: An adult male was arrested for drug possession and a warrant.

9-20-13: An animal complaint was reported on Monroe Dr.

9-22-13: An adult male was charged with menacing.

9-22-13: A theft was reported on Long St.

9-22-13: A domestic disturbance was reported on St. Rt. 752.

9-23-13: An animal complaint was reported on Monroe Dr.

9-23-13: Vandalism was reported on Euclid Dr.

9-23-13: A neighbor dispute was reported on Cherry St.

9-24-13: An alarm activation was reported on W. Main St.

9-24-13: An alarm activation was reported on St. Rt. 752.

9-24-13: A theft was reported on W. Main St.

9-24-13: An animal complaint was reported on St. Rt. 752.

9-24-13: Vandalism was reported on N. Long St.

9-24-13: A fight was reported on Morrison Dr.

9-25-13: An alarm activation was reported on Long St.

9-25-13: Vandalism was reported on N. Long St.

9-25-13: A theft was reported on E. South St.

9-27-13: An alarm activation was reported on Wright St.

9-27-13: An alarm activation was reported on Ashton Dr.

9-27-13: A drug offense was reported on St. Rt. 752.

9-28-13: A prowler complaint was reported on Randolph St.

9-28-13: A fight was reported on W. Main St.

9-28-13: A fight was reported on W. Main St.

9-28-13: A theft was reported in Center Alley.

9-28-13: Vandalism was reported on Ashton Dr.

9-29-13: A domestic disturbance was reported on Randolph St.

9-29-13: An animal complaint was reported on Scioto St. 9-30-13: Suspicious activity was reported on Virginia St.

- -- --- --- ---- ---- --- --- --- --- --- --- ---

DEFINITIONS: *Incidents Reports (IR): Reports that contain criminal offenses as stated in the Ohio Revised Code (ORC) chapter 29, and the Codified Ordinances chapter 500.

Logged Calls (LC): Activities or contacts that do not require a report (court, services of court documents other than warrants, business checks, etc.)

*Incident reports listed below:

8-1-13: A drug offense was reported on Scioto St.

8-2-13: Harassment was reported on Lexington Ave.

8-2-13: A burglary/B&E was reported on Scioto St.

8-3-13: An adult male was charged with a concealed weapons.

violation.

8-4-13: Vandalism was reported on Station St.

8-4-13: A theft was reported on Miller Ave.

8-5-13: A theft was reported on Kraft Dr.

8-5-13: Vandalism was reported on Center Alley.8-7-13: A domestic disturbance was reported on Miller Ave.

8-10-13: An adult male was charged with drug possession.

8-10-13: Vandalism was reported on Jefferson Ave.

8-10-13: A theft was reported on Scioto St.

8-10-13: An adult male was arrested on a warrant.

8-11-13: An adult male was arrested for OVI.

8-11-13: A domestic disturbance was reported on N. Long St.

8-11-13: A theft was reported on Long St.

8-13-13: A theft was reported on E. South St.

8-13-13: A stolen motor vehicle was recovered on Walnut St.

8-13-13: Vandalism was reported on E. South St.

8-13-13: Thefts were reported on E. South St.

8-13-13: Vandalism was reported on W. Main St.8-15-13: Harassment was reported on Wright St.

8-19-13: Vandalism was reported on Miller Ave

8-20-13: A burglary/B&E was reported on Long St.

8-21-13: Passing bad checks was reported on Long St.

8-22-13: A juvenile male was charged with disorderly conduct.

8-23-13: A theft was reported on St. Rt. 752.

8-23-13: A sex offense was reported on Walnut St.

8-25-13: A trespassing complaint was reported on Cromley St.

8-25-13: Harassment was reported on W. Main St.

8-27-13: Am assault was reported on Circleville Ave.

8-27-13: Vandalism was reported on E. South St.

8-29-13: An adult female was charged with domestic violence.

8-30-13: An alcohol offense was reported on Long St.8-31-13: An adult male was arrested for assault.

8-31-13: Harassment was reported on Long St

DEFINITIONS: *Incidents Reports (IR): Reports that contain criminal offenses as stated in the Ohio Revised Code (ORC) chapter 29, and the Codified Ordinances chapter 500.

Logged Calls (LC): Activities or contacts that do not require a report (court, services of court documents other

than warrants, business checks, etc.)

*Incident reports listed below:

7-1-13: A juvenile male was charged with underage consumption

7-1-13: Harassment was reported on East St.

7-2-13: Vandalism was reported on Princeton St

7-2-13: A drug offense was reported on Walnut St.

7-3-13: A domestic disturbance was reported on St. Rt. 752.

7-4-13: An adult male was arrested for criminal damaging

7-5-13: An adult male was arrested for domestic violence.

7-5-13: A theft was reported on Lexington Ave.

7-5-13: A domestic disturbance was reported on W. Main St.

7-5-13: Vandalism was reported on Long St.

7-7-13: An adult male was arrested on a warrant.

7-7-13: Vandalism was reported on N. Long St.

7-8-13: A burglary/B&E was reported on Miller Ave.

7-8-13: An adult male was charged with domestic violence.

7-8-13: A domestic disturbance was reported on N. Long St.

7-9-13: Four juveniles were charged with curfew violations.

7-9-13: A theft was reported on Powell St.

7-9-13: A fight was reported on Long St.

7-11-13: Two adult males were arrested on warrants.

7-11-13: Two adult males were charged with falsification.

7-12-13: A neighbor dispute was reported on Circleville Ave.

7-13-13: An adult female was arrested for domestic violence.

7-13-13: An adult female was arrested for drug possession.

7-16-13: Vandalism was reported on Long St.

7-17-13: An assault was reported on N. Long St.

7-19-13: A domestic disturbance was reported on Miller Ave.

7-19-13: Vandalism was reported on Ashton Dr.

7-20-13: Vandalism was reported on Miller Ave.

7-21-13: A fight was reported on Cromley St.

7-21-13: A burglary/B&E was reported on Circleville Ave.

7-22-13: A bad check was reported on E. Main St.

7-23-13: A domestic disturbance was reported on Powel St.

7-25-13: An adult male was arrested on a warrant.

7-26-13: An adult male was charged with assault.

7-24-13: Vandalism was reported on Dowling Dr.

7-25-13: Vandalism was reported on Monroe Dr.

7-25-13: A juvenile male was charged with domestic violence.

7-26-13: Harassment was reported on N. Long St.

7-27-13: Harassment was reported on St. Rt. 752.

7-27-13: A theft was reported on Euclid St.

7-28-13: Vandalism was reported on Jefferson Ave.

7-28-13: An adult male was arrested for disorderly conduct.

7-29-13: An assault was reported on Long St.7-31-13: Vandalism was reported on Davidson Dr.

DEFINITIONS: *Incidents Reports (IR): Reports that contain criminal offenses as stated in the Ohio Revised Code (ORC) chapter 29, and the Codified Ordinances chapter 500.

Logged Calls (LC): Activities or contacts that do not require a report (court, services of court documents other than warrants, business checks, etc.)

*Incident reports listed below:

6-3-13: Harassment was reported on Ashton Dr.

6-4-13: A domestic disturbance was reported on Harrison St.

6-4-13: A stolen motor vehicle was recovered on St. Rt. 752.6-6-13: An adult male was charged with drug possession.

6-7-13: A stolen motor vehicle was recovered on Miller Ave.

6-8-13: An adult male was arrested on a warrant.

6-8-13: Harassment was reported on Kraft Dr.

6-8-13: An adult male was arrested on a warrant.

6-12-13: An animal complaint was reported on Kraft Dr.

6-13-13: A theft was reported on W. Main St.

6-13-13: Vandalism was reported on Church St.

6-15-13: A stolen motor vehicle was recovered on Ashton Dr.

6-17-13: An adult male was arrested on a warrant.

6-18-13: A burglary/B&E was reported on Long St.

6-18-13: A stolen motor vehicle was recovered on Brenton Ct.

6-19-13: Harassment was reported on Ashton Dr.

6-20-13: Vandalism was reported on Wright St.

6-20-13: A drug offense was reported on Wright St.

6-21-13: A domestic disturbance was reported on Long St.

6-21-13: A theft was reported on Jefferson Ave.

6-22-13: An adult male was arrested for assault.

6-22-13: A theft was reported on Plum St.

6-22-13: A theft was reported on Bortz St.

6-23-13: A neighbor dispute was reported on Miller Ave.

6-24-13: An adult male was arrested for domestic violence.

6-24-13: An assault was reported on Long St.

6-26-13: A sexual assault was reported on St. Rt. 752.

6-25-13: Two adult males were charged with open container.

6-26-13: A theft was reported on Brenton Dr.

6-26-13: Harassment was reported on East St.

6-29-13: A fight was reported on W. Main St.

6-30-13: A domestic disturbance was reported on N. Long St.

6-30-13: An assault was reported on Cromley St.

6-30-13: An adult male was arrested on a warrant.

DEFINITIONS: *Incidents Reports (IR): Reports that contain criminal offenses as stated in the Ohio Revised Code (ORC) chapter 29, and the Codified Ordinances chapter 500.

Logged Calls (LC): Activities or contacts that do not require a report (court, services of court documents other

than warrants, business checks, etc.)

*Incident reports listed below:

- 5-1-13: A theft was reported on W. Main St
- 5-2-13: A theft was reported on E. South St.
- 5-3-13: An adult male was arrested for child endangerment.
- 5-4-13: Harassment was reported on Randolph St.
- 5-5-13: An alcohol offense was reported on Jefferson Ave.
- 5-6-13: Vandalism was reported on Ruth Pl.
- 5-6-13: Counterfeiting/bad check was reported on E. Main St.
- 5-6-13: A theft was reported on W. Main St.
- 5-7-13: Counterfeiting/bad check was reported on E. Main St.
- 5-8-13: An adult male was arrested for Theft.
- 5-8-13: A burglary/B&E was reported on Cromley St.
- 5-8-13: A drug offense was reported on Hawthorne Dr.
- 5-10-13: Counterfeiting/bad check was reported on St. Rt. 752.
- 5-11-13: Vandalism was reported on Long St.
- 5-11-13: Vandalism was reported on Long St.
- 5-11-13: Vandalism was reported on Cromley St.
- 5-11-13: Vandalism was reported on Scioto St.
- 5-11-13: Vandalism was reported on Powell St.
- 5-11-13: Vandalism was reported on East St.
- 5-13-13: A theft was reported on Jefferson Ave.
- 5-13-13: A theft was reported on E. South St.
- 5-14-13: A drug offense was reported on N. Long St.
- 5-15-13: A domestic disturbance was reported on South St.
- 5-16-13: A fight was reported on Randolph St.
- 5-16-13: A theft was reported on Long St.
- 5-16-13: A theft was reported on Randolph St.

- 5-16-13: Harassment was reported on Kraft Dr.
- 5-17-13: A theft was reported on Jefferson Ave.
- 5-19-13: An adult male was charged with telecommunications harassment.
- 5-20-13: A fight was reported on St. Rt. 752.
- 5-20-13: A theft was reported on Long St.
- 5-21-13: Harassment was reported on W. Main St.
- 5-22-13: A domestic disturbance was reported on Long St.
- 5-22-13: An adult male was arrested for domestic violence.
- 5-22-13: A theft was reported on Powell St.
- 5-22-13: A theft was reported on Scioto St.
- 5-22-13: Counterfeiting/bad check was reported on E. Main St.
- 5-22-13: A theft was reported on South St.
- 5-23-13: A burglary/B&E was reported on E. Main St.
- 5-24-13: An adult male was arrested on a warrant.
- 5-25-13; A burglary/B&E was reported on Scioto St.
- 5-26-13: An adult male was arrested for OVI.
- 5-26-13: A theft was reported on Jefferson Ave.
- 5-28-13: A theft was reported on Long St.
- 5-28-13: A theft was reported on Ashton Woods Dr.
- 5-28-13: An adult male was arrested for obstruction and resisting arrest.
- 5-30-13: A theft was reported on Lexington Ave.
- 5-30-13: A drug offense was reported on Ashton Woods Dr.
- 5-31-13: An adult male was charged with assault.
- 5-31-13: An adult male was charged with obstruction.
- 5-31-13: A burglary/B&E was reported on Long St. 5-31-13: Vandalism was reported on Jefferson Ave

DEFINITIONS: *Incidents Reports (IR): Reports that contain criminal offenses as stated in the Ohio Revised Code (ORC) chapter 29, and the Codified Ordinances chapter 500. Logged Calls (LC): Activities or contacts that do not require a report (court, services of court documents other than warrants, business checks, etc.)

*Incident reports listed below:

- 4-1-13: Vandalism was reported on Wright St.
- 4-4-13: Harassment was reported on Wright St.
- 4-7-13: A domestic disturbance was reported on Monroe Di
- 4-10-13: An adult male was charged with falsification.
- 4-10-13: Vandalism was reported on Cromley St.
- 4-10-13: An adult male was charged with drug possession and child endangerment.
- 4-10-13: Two adult males were charged with child endangerment.
- 4-10-13: An adult female was charged with child endangerment.
- 4-11-13: A domestic disturbance was reported on Long St.
- 4-11-13: A theft was reported on Jefferson Ave.
- 4-11-13: A theft was reported on E. South St.
- 4-12-13: A bomb threat was reported on St. Rt. 752.
- 4-13-13: Vandalism was reported on Ruth Pl.
- 4-13-13: Harassment was reported on Randolph St.
- 4-13-13: An assault was reported on Miller Ave.
- 4-13-13: An adult male was charged with attempted burglary.
- 4-15-13: A juvenile male was charged with disorderly conduct.
- 4-16-13: Harassment was reported on Jefferson Ave.
- 4-16-13: A burglary/B&E was reported on N. Long St.

- 4-17-13: A juvenile female was charged with theft.
- 4-18-13: An adult female was charged with open container.
- 4-19-13: A domestic disturbance was reported on Randolph St.
- 4-20-13: An adult male was arrested for domestic violence.
- 4-20-13: A domestic disturbance was reported on Long St.
- 4-21-13: Vandalism was reported on Ashton Woods Dr.
- 4-22-13: Vandalism was reported on Scioto St.
- 4-22-13: Harassment was reported on Wright St.
- 4-23-13: An adult male was arrested for domestic violence.
- 4-23-13: A theft was reported on Jefferson Ave.
- 4-23-13: A theft was reported on Jefferson Ave.
- 4-23-13: A neighbor dispute was reported on Miller Ave.
- 4-24-13: A burglary was reported on Princeton Ave.
- 4-24-13: A bomb threat was reported on St. Rt. 752.
- 4-25-13: A burglary was reported on Virginia St. 4-26-13: Harassment was reported on Randolph St.
- 4-26-13: Harassment was reported on Wright St.
- 4-27-13: Harassment was reported on Wright
 4-27-13: A theft was reported on W. Main St.
- 4-28-13: An adult male was charged with underage consumption.
- 4-28-13: A juvenile female was charged with domestic violence.
- 4-30-13: A theft was reported on Jefferson Ave.

DEFINITIONS: *Incidents Reports (IR): Reports that contain criminal offenses as stated in the Ohio Revised Code (ORC) chapter 29, and the Codified Ordinances chapter 500. Logged Calls (LC): Activities or contacts that do not require a report (court, services of court documents other than warrants, business checks, etc.)

*Incident reports listed below:

- 3-1-13: A theft was reported on W. main St.
- 3-2-13: An alcohol offense was reported on St. Rt. 752.
- 3-3-13: An adult male was arrested for domestic violence.
- 3-2-13: Vandalism was reported on Monroe Dr.
- 3-4-13: An adult male was arrested for domestic violence.
- 3-4-13: An adult male was arrested for domestic violence.
- 3-5-13: Suspicious activity was reported on Abbey Ct.
- 3-5-13: Passing bad checks was reported on E. Main St.
- 3-7-13: A juvenile female was charged as an unruly juvenile.
- 3-9-13: An adult female was charged with dog at large.
- 3-9-13: Harassment was reported on W. Station St.
- 3-10-13: A burglary/B&E was reported on Long St.
- 3-10-13: An adult male was arrested for domestic violence.
- 3-10-13: An assault was reported on Cromley St.
- 3-11-13: Harassment was reported on N. Long St.
- 3-16-13: A theft was reported on St. Rt. 752.
- 3-16-13: A theft was reported on N. Long St.

- 3-18-13: A domestic disturbance was reported on Scioto St
- 3-19-13: Vandalism was reported on Dowling Dr.
- 3-22-13: A theft was reported on Ashton Woods Dr.
- 3-22-13: A burglary/B&E was reported on Jameson St.
- 3-22-13: A robbery was reported on Long St.
- 3-22-13: An adult male was arrested for drug possession.
- 3-23-13: Vandalism was reported on Wright St.
- 3-24-13: A domestic disturbance was reported on W. Main St.
- 3-26-13: Vandalism was reported on Long St.
- 3-26-13: Grand theft was reported on Miller Ave.
- 3-27-13: A fight was reported on Hall St.
- 3-28-13: A theft was reported on E. South St.
- 3-29-13: A burglary/B&E was reported on St. Rt. 752.
- 3-29-13: A theft was reported on Miller Ave.
- 3-30-13: An adult male was arrested on a warrant.
- 3-30-13: A juvenile male was charged with possession of drug abuse instruments.
- 3-31-13: A juvenile male was charged with drug possession.

DEFINITIONS: *Incidents Reports (IR): Reports that contain criminal offenses as stated in the Ohio Revised Code (ORC) chapter 29, and the Codified Ordinances chapter 500. Logged Calls (LC): Activities or contacts that do not require a report (court, services of court documents other than warrants, business checks, etc.)

*Incident reports listed below:

- 2-1-13: A theft was reported on St. Rt. 752.
- 2-1-13: A domestic dispute was reported on St. Rt. 752.
- 2-1-13: An assault was reported on Miller Ave.
- 2-2-13: An adult female was arrested for persistent disorderly conduct.
- 2-2-13: An adult male was arrested on a warrant.
- 2-4-13: A theft was reported on Virginia St.
- 2-4-13: An attempted B&E/burglary was reported on Long St.
- 2-4-13: A domestic disturbance was reported on Long St.
- 2-5-13: An adult male was arrested on a warrant.
- 2-7-13: An adult male was arrested for domestic violence.
- 2-9-13: An adult male was arrested for unauthorized use of a motor vehicle.
- 2-9-13: An adult male and an adult female were charged with disorderly conduct.
- 2-9-13: An adult female was charged with open container.
- 2-10-13: Suspicious activity was reported on Jefferson Ave.

- 2-10-13: Suspicious activity was reported on Jefferson Ave.
- 2-12-13: A domestic disturbance was reported on Kildow Ct.
- 2-12-13: A juvenile female was charged with drug possession.
- 2-12-13: Harassment was reported on Long St.
- 2-12-13: A domestic disturbance was reported on Scioto St.
- 2-14-13: A robbery was reported on W. Main St.
- 2-15-13: An adult male was arrested for domestic violence.
- 2-16-13: An adult male was arrested for OVI.
- 2-16-13: Vandalism was reported on W. Main St.
- 2-17-13: A domestic disturbance was reported on Jefferson Ave.
- 2-19-13: Harassment was reported on St. Rt. 752.
- 2-19-13: A theft was reported on Long St.
- 2-19-13: An assault was reported on N. Long St.
- 2-23-13: A neighbor dispute was reported on Miller Ave.

DEFINITIONS: *Incidents Reports (IR): Reports that contain criminal offenses as stated in the Ohio Revised Code (ORC) chapter 29, and the Codified Ordinances chapter 500. Logged Calls (LC): Activities or contacts that do not require a report (court, services of court documents other than warrants, business checks, etc.)

*Incident reports listed below:

- 1-1-13: A male adult was charged with assault.
- 1-2-13: A male adult was arrested on a warrant.
- 1-4-13: A domestic disturbance was reported on Cromley St.
- 1-5-13: A male adult was arrest on a warrant.
- 1-6-13: A theft was reported on Miller Ave.
- 1-6-13: Grand theft was reported on Cromley St.
- 1-9-13: A burglary/B&E was reported on Cromley St.
- 1-10-13: A theft was reported on Scioto St.
- 1-10-13: Vandalism was reported on Ashton Woods Dr.
- 1-10-13: A theft was reported on E. Main St.
- 1-12-13: A male adult was arrested for OVI.
- 1-12-13: A female adult was arrested for disorderly conduct and open container.
- 1-12-13: Harassment was reported on Long St.
- 1-13-13: A male adult was charged with disorderly conduct.
- 1-13-13: A male adult was arrested for disorderly conduct and a warrant.

- 1-16-13: A domestic disturbance was reported on Long St.
- 1-16-13: A theft was reported on Cromley St.
- 1-17-13: A male adult was arrested for theft and unauthorized use of a motor vehicle.
- 1-18-13: A theft was reported on N. Long St.
- 1-18-13: A male juvenile was charged with disorderly conduct.
- 1-20-13: A fight was reported on Wright St.
- 1-20-13: A domestic disturbance was reported on N. Long St.
- 1-21-13: A domestic disturbance was reported on Jefferson Ave.
- 1-23-13: A domestic disturbance was reported on Circleville Ave.
- 1-25-13: An assault was reported on St. Rt. 752.
- 1-26-13: A domestic disturbance was reported on Jefferson Ave.
- 1-29-13: A domestic disturbance was reported on Circleville Ave.
- 1-31-13: Harassment was reported on Jefferson Ave.
- 1-31-13: A male adult was arrested on a warrant



Leading the July 4th Parade

Service Department

Services include park, stormwater management, streets and facilities

Superintendent - David Ballard

Service Team

Shawn Demint, David McMillion, and Greg Sturgill

Service Department Contact Information

Main Phone 740/983-6367 Fax 740/983-4713 Cell Phone 614/402-9846 Email dballard@ashvilleohio.gov

Service Purpose Statement

"Quality of Life" will be enhance by keeping streets safe, controlling the flow of water during storms, removing leaves in the fall. Parks will provide the best possible location for recreational activities and special events.

The Service Department Consumer will be treated in a "Friendly Manner". Operations will be done in a manner that is cost affective.

Services will be provided in a manner to create a place where people want to live and businesses prosper.



Service Department Narrative

Seasonal Activity

- Spring summer park activity added top soil and rolled, mowing
- Street sweeping
- Banners and Flags hung
- Viking Festival
- Three students hired and working-mowing, weed removal, Fun in the Sun
- July 4th Festival cleaning, mowing, removal ball field fence
- Leaf pick-up equipment and dump truck
- Winterized Park Facilities
- Plow Trucks and Back Hoe cleaned after each snow and/or ice event 152 tons of salt used

Special Projects

- United Way "Give Back Day"- clean up parks, painting, weeding, and mulching
- Re-configured West Side Park railroad ties and placed two (2) tons of rubberized Mulch.
- All alleys reviewed and those needing re-grading and graveled: Equipment rented for project \$4,000 141.45 tons
 of #57 limestone gravel Completed in 12 days
- Dump truck ordered Dump truck arrived and in use
- Jefferson Avenue, Viking Way, etc. signs installed meeting new federal regulations
- Asphalt contracted repairs
- Storm sewer's cleaned and video of Church Street and Beaver Alley
- Collapsed Storm Sewer on Church Street repaired 15 inch
- Installed one hundred and twenty-six (126) feet of eight (8) inch storm pipe and catch basin on no name street between East Station and Glen Road.
- Fire Cistern dug out and refilled at Main and Bortz 14 foot by 12.5 inches deep

Routine Activity

- Streets cold patched
- Crosswalk and Curb Painting
- Outside trash cans emptied as needed.
- Service Department Shop and Office areas cleaned and organized monthly or as needed.
- Maintenance on all work trucks including oil changes, all completed in house
- Ongoing building and park maintenance
- All record kept on file



ACTIVITY REPORT Monthly 2013 & YTD Information

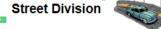


Financial Report

Description	Jan	Feb	Mar	Apr	May	Jun	Jul	Aug	Sep	Oct	Nov	Dec	YTD Total	Budget	Average	Mean
General Revenue Fund Total	\$97,990	\$124,233	\$183,133	\$165,945	\$202,213	\$117,584	\$152,882	\$184,806	\$121,464	\$121,808	\$109,475	\$95,928	\$1,677,459	\$1,702,388	\$139,788	\$123,020
Street 2011 Revenue License	\$10,411	\$9,553	\$3,529	\$15,863	\$11,127	\$3,168	\$21,302	\$10,456	\$10,725	\$11,067	\$3,183	\$17,674	\$128,057	\$107,874	\$10,671	\$10,591
Street 2021 Revenue Highway	\$818	\$785	\$282	\$1,306	\$886	\$257	\$1,409	\$848	\$868	\$896	\$257	\$1,432	\$10,044	\$9,233	\$837	\$858
Street 2101 Revenue Permissive	\$5,829	\$6,599	\$5,689	\$6,542	\$6,838	\$7,111	\$5,909	\$6,276	\$7,430	\$5,704	\$6,111	\$5,970	\$76,009	\$77,300	\$6,334	\$6,194
Stormwater 5704 Revenue	\$7,214	\$7,404	\$7,331	\$7,475	\$6,512	\$7,665	\$7,940	\$7,310	\$7,510	\$7,209	\$7,315	\$7,325	\$88,212	\$86,786	\$7,351	\$7,328
Total Revenue	\$122,263	\$148,573	\$199,964	\$197,131	\$227,575	\$135,786	\$189,442	\$209,696	\$147,997	\$146,684	\$126,341	\$128,329	\$1,979,782	\$1,983,580	\$164,982	\$148,285
Park 320 Expense	\$620	\$677	\$972	\$1,783	\$2,155	\$4,635	\$4,023	\$4,386	\$2,564	\$1,201	\$1,240	\$2,116	\$26,372	\$3,484	\$2,198	\$1,950
Street 610 Expense	\$9,997	\$21,036	\$12,681	\$12,105	\$9,690	\$15,999	\$10,375	\$13,785	\$10,761	\$11,925	\$14,070	\$9,911	\$152,335	\$178,134	\$12,695	\$12,015
Street 2011 Expense	\$18,570	\$9,035	\$5,979	\$13,105	\$8,298	\$16,196	\$12,258	\$15,521	\$7,716	\$12,718	\$9,470	\$26,313	\$155,180	\$128,836	\$12,932	\$12,488
Street 2021 Expense	\$127	\$122	\$870	\$556	\$445	\$13,210	\$6,196	\$126	\$4,745	\$122	\$1,517	\$454	\$28,489	\$4,287	\$2,374	\$505
Street 2101 Expense	\$0	S0	\$223	\$406	\$179	\$17.107	\$776	-\$1,770	\$3,627	\$44,781	\$0	\$0	\$65.329	\$85,275	\$5,444	\$201
Stormwater Expense	\$161	\$301	\$268	\$513	\$636	\$0	\$24.011	\$12,058	\$14,260	\$4,929	\$3,844	\$1,589	\$62,571	\$176,491	\$5,214	\$1,113
Total Expense	\$29,475	\$31.171	\$20.993	\$28,469	\$21,402	\$67.147	\$57.638	\$44.107		\$75,676			\$490.277	\$576.507	\$40.856	\$35,777
			, , , , , , , , , , , , , , , , , , , ,				-						,,	,,,,,,,,,,,,,,,,,,,,,,,,,,,,,,,,,,,,,,,	V 10,000	,,,,,,,,
							В	alanc	e							
General Fund Balance Compared to 1000- 320 and 610	\$87,373	\$102,520	\$169,481	\$152,056	\$190,368	\$96,950	\$138,484	\$166,634	\$108,139	\$108,682	\$94,165	\$83,901	\$1,498,752	\$1,520,770	\$124,896	\$108,410
Street 2011 License Balance	-\$8,159	\$517	-\$2,450	\$2,757	\$2,829	-\$13,028	\$9,044	-\$5,064	\$3,009	-\$1,651	-\$6,288	-\$8,639	-\$27,123	-\$2,051	-\$2,260	-\$2,051
Street 2021 Highway Balance	\$691	\$663	-\$588	\$750	\$441	-\$12,953	-\$4,786	\$721	-\$3,877	\$774	-\$1,260	\$978	-\$18,445	\$552	-\$1,537	\$552
Street 2101 Permission Balance	\$5,829	\$6,599	\$5,465	\$6,137	\$6,659	-\$9,996	\$5,133	\$8,046	\$3,803	-\$39,077	\$6,111	\$5,970	\$10,681	\$5,900	\$890	\$5,900
Stormwater 5704 Balance	\$7,053	\$7,103	\$7,063	\$6,962	\$5,876	\$7,665	-\$16,070	-\$4,748	-\$6,750	\$2,280	\$3,471	\$5,736	\$25,640	\$5,806	\$2,137	\$5,806
Total Balance	\$92,788	\$117,402	\$178,971	\$168,662	\$206,173	\$68,639	\$131,805	\$165,589	\$104,324	\$71,008	\$96,199	\$87,946	\$1,489,506	\$1,530,976	\$124,125	\$118,617

2013 Ashville Service Department Monthly & YTD Operations Report

Primary and Secondary Streets



Description	Jan	Feb	Mar	Apr	May	Jun	Jul	Aug	Sep	Oct	Nov	Dec	YTD Total	Average	Mean	Measure
Cold Patch \$60/ton	0	2	2	3.2	3	5.4	4.7	2.2	1.4	1	1	1	26.9	2.24	2	Tons
Signage	0	0	0	2	0	0	15	2	7	9	14	6	55	4.58	2	Each

Alleys

Description	Jan	Feb	Mar	Apr	May	Jun	Jul	Aug	Sep	Oct	Nov	Dec	YTD Total	Average	Mean	Measure
Gravel	0	0	3	10	0	141	0	0	0	80	0	0	234.45	19.54	0	Tons
Pot Hole	0	0	0	1	0	0	0	0	0	0	0	0	1	0.08	0	Each
Grading	0	0	0	2	0	0	0	0	0	0	0	0	2	0.17	0	Each



Park Division



Description	Jan	Feb	Mar	Apr	May	Jun	Jul	Aug	Sep	Oct	Nov	Dec	YTD Total	Average	Mean	Measure
Grass Mowed	0	0	0	4	5	3	3	4	0	5	4	0	28	2.33	3	Hours
Closed Shelter House Reservation	4	3	4	4	7	6	3	7	5	5	13	22	83	6.92	5	Each
Open Shelter House Reservation	0	2	0	0	0	1	0	2	2	0	0	0	7	0.58	0	Each
Baseball Field Reservation	0	0	0	31	36	24	12	4	11	12	0	0	130	10.83	7.5	Each
Cleaned Closed Shelter house	4	2	0	4	7	6	3	5	5	5	6	3	50	4.17	4.5	Each
Gazebo	0	0	0	0	0	0	0	4	2	0	0	0	6	0.50	0	Each

West Park

Description	Jan	Feb	Mar	Apr	May	Jun	Jul	Aug	Sep	Oct	Nov	Dec	YTD Total	Average	Mean	Measure
Grass Mowed	0	0	0	4	5	5	3	4	5	5	4	0	35	2.92	4.00	Hours

2013 Ashville Service Department Monthly Operations Report Continued

Facilities Division

Description	Jan	Feb	Mar	Apr	May	Jun	Jul	Aug	Sep	Oct	Nov	Dec	YTD Total	Average	Mean	Measure
Painting	1	1	0	0	1	1	0	1	0	2	0	0	6	0.50		Gallons
Plumbing	0	0	0	1	0	1	0	0	0	0	0	0	2	0.17	0.00	Each
Electrical	0	0	0	1	0	0	0	1	0	0	0	2	4	0.33	0.00	Each





Seasonal

Description	Jan	Feb	Mar	Apr	May	Jun	Jul	Aug	Sep	Oct	Nov	Dec	YTD Total	Average	Mean	Measure
Leaf Pick-up	0	0	0	0	0	0	0	0	0	11	27	0	38	3.167	0	Loads
Salt Available	60	60	96	0	0	96	0	96	96	96	96	139	827	68.917	92	Tons
Salt Used	48	48	12	0	0	0	0	0	0	0	8	36	152	12.667	0	Tons
Salt Ordered	48	48	48	0	0	0	0	0	0	0	0	87	231	19.25	0	Tons
Weather Related Overtime	14	28	10.5	0	0	0	0	0	0	0	5	38.5	96	8	0.00	Hours



Stormwater Division

Description	Jan	Feb	Mar	Apr	May	Jun	Jul	Aug	Sep	Oct	Nov	Dec	YTD Total	Average	Mean	Measure
Cleaned Storm Inlets *	0	2	3	7	8	6	4	4	3	4	3	2	46	3.83	3.50	Each
* Does not include face cu	ırb inle	ts														



Gazebo Gatherings Sundays August-September

Tax Department

Tax Department Purpose Statement

It is the objective of the Tax Department to fairly collect taxes, treat everyone with respect, and to wisely manage these economic resources

Tax Administrator - Patricia S. Cavinee

Office Support Kristin Haddox, April Grube, and Barbara Gilbert

Tax Department Contact Information

Main Tax Phone 740/983-7172 Main Office Phone 740/983-6367 Fax 740/983-4703

Email pcavinee@ashvilleohio.gov



RITA

www.ritaohio.com Phone No. 800/860-7482 TDD 440/526-5332 Fax 440/526-8813

Detailed information for 2013

- January Newsletter with Police Department warning of internet and tax scams.
- Attended Columbus Area Tax Administrators (CATA) Tax Workshop.
- Attended quarterly Greater Ohio Association of Tax Administrators (GOATA) meetings.
- Working with new staff and updated programs at RITA
- Collaboration with Ms. Grube and Mayor's Court to resolve tax issues.
- Monitoring House Bill (HB) 5 which was HB 601.
- Working to revise several sections of the Tax Ordinance
- Students
- Rental Units
- Collections

Sincerely,

Patricia S. Cavinee

Tax Department 2013 Data



Financial Monitoring

Description	Jan	Feb	Mar	Apr	May	Jun	Jul	Aug	Sep	Oct	Nov	Dec	YTD Total	Budget	Ave	Mean
Income Tax Revenue (UAN)	\$62,595	\$79,014	\$68,112	\$98,229	\$152,417	\$82,262	\$96,559	\$87,747	\$78,055	\$67,169	\$65,043	\$58,962	\$996,163	\$1,313,484	\$83,014	\$78,535
Income Tax Collection Gross	\$65,876	\$52,836	\$77,811	\$143,921	\$64,175	\$80,885	\$75,377	\$67,042	\$56,190	\$58,211	\$47,660	\$70,897	\$860,881	\$0.00	\$71,740	\$66,460
Income Tax Retainer *	\$3,294	\$2,642	\$3,891	\$7,196	\$3,209	\$4,044	\$3,769	\$3,352	\$2,810	\$2,911	\$2,383	\$3,545	\$43,044	\$0.00	\$3,587	\$3,323
Income Tax Net Collection	\$62,582	\$50,195	\$73,921	\$136,725	\$60,966	\$76,841	\$71,608	\$63,690	\$53,381	\$55,300	\$45,277	\$67,352	\$817,837	\$0.00	\$68,153	\$63,137
Income Tax Expense	\$5,690	\$5,303	\$6,157	\$7,558	\$10,751	\$7,554	\$7,583	\$9,055	\$7,048	\$8,138	\$7,215	\$6,169	\$88,219	\$104,106	\$7,352	\$7,384
Balance	\$56,905	\$73,712	\$61,955	\$90,671	\$141,666	\$74,709	\$88,976	\$78,692	\$71,007	\$59,031	\$57,829	\$52,792	\$907,944	\$1,209,378	\$75,662	\$72,359
Tax Expense as % of Revenue	9%	7%	9%	8%	7%	9%	8%	10%	9%	12%	11%	10%	11%	8%	9%	9%
RITA as a Percentage Expense	92%	63%	43%	52%	68%	45%	54%	42%	48%	52%	41%	46%	53%	44%	54%	50%
	*The	*Income T	ax Retaine	r" does not	include mo	nev that is	returned b	v RITA								

Activity Monitoring

Description	Jan	Feb	Mar	Apr	May	Jun	Jul	Aug	Sep	Oct	Nov	Dec	YTD Total	Ave	Mean
New Tax Payers/Residents	n/a	11	6	9	7	7	9	4	9	n/a	122	34	218	21.80	9
Taxpayer Appointments	n/a	n/a	n/a	n/a	n/a	n/a	29	n/a	n/a	n/a	n/a	n/a	29	35.60	29
In-house tax preparation	n/a	n/a	n/a	n/a	n/a	n/a	22	n/a	n/a	n/a	n/a	n/a	22	29.00	22
Tax Payment Plans Established	0	1	6	8	8	9	10	8	7	5	12	8	82	6.83	8
Administrative Subpoenas Issued	n/a	n/a	n/a	n/a	n/a	n/a	16	5	0	3	3	0	27	8.33	3
Tax Payers summoned to Mayor Court	n/a	n/a	n/a	n/a	n/a	n/a	5	n/a	n/a	n/a	n/a	n/a	5	4.50	5



Taxes help pay for Law Enforcement – Bike Safety

Utility Department

Utility Department Purpose Statement

"Quality of Life" will be enhance by offering the best quality of water to our community and by ensuring that water is returned to Walnut Creek in the best possible condition for our environment.

The Utility Consumer will be treated in a "Friendly Manner". Operations will be done in a manner to be cost effective.

Utility Department Team

Contracted Superintendent - Thomas Bouts Staff - Tom Conrad, Shawn Demint, and April Grube

Operators - Adam Kehoe and James Welsh



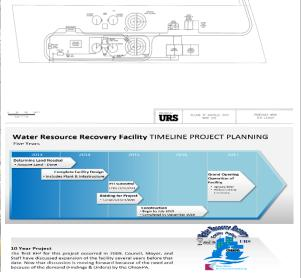


Main Office Phone 740/983-6367 Fax 740/983-4703 Email fchristman@ashvilleohio.gov

Water Resource Recovery Facility

The staff, council, and mayor have been working with URS to first evaluate our wastewater operations and facility. URS is an engineering firm hired to evaluate and make wastewater recommendations. Their evaluation and recommendation resulted in the village acquiring land for the creation of a Water Resource Recovery Facility. The location is shown below and the timeline is to the right. Design plans are being completed. This will be submitted to the OhioEPA for approval. To follow this project go to www.ashvillohio.gov and click on the project logo. For purposes of transparency we are making that report public and completely accessible.





Utility Department Narrative

Water Department Projects

- Installed air relief valve on 8-inch water softener feed lines
- Installed 2 air relief valves on 4-inch water softener discharge lines
- Rebuilt both pressure relief valves on water softeners 1 & 2
- Removed, cleaned and reinstalled pressure relief valves on water softeners 3 & 4 •
- Re-configured West Side Park railroad ties and placed two (2) tons of rubberized Mulch.
- Pulled #3 High Service Pump for inspection and cleaning
- Replaced main coupler on shaft
- Installed new chlorine pump and tubing
- Drained Cromley Tower for Utility Service inspection. Refilled and will schedule shut down and repair
- Fire Hydrant Flushing May 14-17, 2013
- Installation of pressure gauges in both Park Street and Cromley Tower (Tank)
- Replaced chlorine transfer pump
- Cleaned valves on # 2 Water Softener
- Two Fire Hydrant Repairs (Walnut & Harrison) (Cherry & Powell)
- Backflow Prevention installed at Shelter House
- Installed meter reading devices at five (5) village locations to track water loss
- Water Main/Value repair Church & Long Street and Church & Walnut Street
- Backflow Prevention: Service Building Installation
- Exercised 21 valves in the south east side
- Identified and painted main valve lids & watch valves
- Westerman Corporation fixed chatter & provided replacement quote for new radios
- Located and dug up two (2) inch valve on Main/Scioto Street.
- Installed two (2) main valve box risers Main/Park.
- Installed water line at police department to outside garage.
- Replaced chlorine feed line at plant.
- Air compressor work: new air actuator on filter, changed oil, installed new pressure relief valve.
- Installed heaters at water towers and chlorine room.
- Sealed cracks on salt brine tank.
- Continued water line at police department to outside garage.
- Repaired compound meter piping at 800 Long Street (The Lakes Apartments).
- Replaced bad heater in Water Treatment Plant Tower.
- Insulated well field control box
- Installed new piping, valves and compound meter at ALERIS (ALSCO)
- Installed new brine pump (softening)

Wastewater Department Projects

- Rebuilt #2 blower installed operational
- Mechanical bar screen: Electrical upgrade to make screen run automatically (AMELCON, INC.)
- Five customer service interventions (mainly involving determine system problem of location issue)
- Locating two service locations.
- Repaired broken discharge digester
- Replaced belts and changed oil on North Rotor
- Repaired broken line in chlorine room
- Repaired broken sludge waste line from Oxidation ditch to digester
- Pumped out and cleaned chlorine contact tank
- Sink hole reviewed determined not to be sanitary line
- Reviewed customer's basement determined not to be a collection system problem plumber indicated plastic bags found in customer's line
- Inspection for sewer line replacement
- Basement sewer line inspection determined to be location issue not the sanitary collection system

- Repaired two chemical feed pumps
- Repair sump pump in operations basement
- On May 3rd removed broken concrete riser and replaced at Griggs and Scioto Streets
- On May 25th helped resident on East Main Street with their plugged sewer
- 2000 Chevy Truck new brakes and studs
- Repaired new chain on mechanical bar screen
- 3188 St. Route 752 no tap found
- Heavy rain resulted in utility staff assisting residents with basement issues
- Repairs to Zero Turn Mower new fuel filter, bushings, v-belt
- Control & Instrumentation could not repair plant alarm
- Meet with contractor on sewer service at 305 Long Street
- Pulled RAS pump sent for Repair
- Completed east RAS line to oxidation ditch
- RAS pump determined not to be repairable.
- Painted final clarifiers
- Installed final auto sampler
- Repaired South final clarifier scum removal, sludge draw off tube, counter weights
- 1996 Grand Cherokee Jeep replaced water pump and serpentine belt antifreeze
- 2000 Truck Chevy replacement of distributor cap and rotor button.
- #2 Zero turn mower belts and blades.
- Action taken: Chlorine contact cleaned and better monitoring of chlorine does and flow.
- Repaired chain flight on Mechanical Bar Screen.
- Replaced gear reducer on North Oxidation Ditch
- Installed new Flyght Pump in RAS Pump Station Four
- Installed new RAS pump.
- New Motor and new sprocket on Mechanical Bar Screen.
- Level control floats wrapped up around pipe at Ashton Woods Lift Station
- 96 Jeep Oil change, new battery, & new oil sending unit
- 2000 White Chevy Truck Oil change

New Wastewater Treatment Plant Site

• 11/14/2013 Core samples taken at proposed site.

Wastewater Weekly and Monthly Department Activity

- Greased all mechanical equipment and recorded in maintenance log
- Ashton Woods and Ashton Crossing Lift Station cleaning and leveling



The objective our utility department is to provide an environment that enhances the quality of life.

Utility Department 2013 Data

Expenses and Revenue Comparison

Utility Department Financial Information

Description	Jan	Feb	Mar	Apr	May	Jun	Jul	Aug	Sep	Oct	Nov	Dec	YTD Total	Budget	Ave	Mean	Measure
Water Division Tank Revenue	\$1,726	\$2,937	\$2,266	\$2,372	\$2,221	\$2,503	\$2,752	\$3,177	\$2,548	\$3,039	\$1,979	\$2,676	\$30,196	\$28,000	\$2,516	\$2,525	Dollars
Water Division Total Revenue	\$26,584	\$ 31,136	\$29,411	\$32,131	\$31,430	\$34,512	\$35,409	\$40,608	\$33,379	\$40,520	\$40,417	\$31,944	\$407,480	\$383,462	\$33,957	\$32,755	Dollars
Water Division Expenses	\$ 36,127	\$32,584	\$34,732	\$23,875	\$32,387	\$54,045	\$25,716	\$37,230	\$37,157	\$22,046	\$28,726	\$39,629	\$404,253	\$423,232	\$33,688	\$33,658	Dollars
Wastewater Division I & I Revenue	\$0	\$0	\$262	\$1,715	\$1,989	\$2,564	\$2,311	\$2,414	\$2,224	\$2,365	\$2,398	\$2,092	\$20,332	\$28,470	\$1,694	\$2,158	Dollars
Wastewater Division Revenue	\$ 38,963	\$59,029	\$55,331	\$46,236	\$42,822	\$42,032	\$49,546	\$51,524	\$46,591	\$49,897	\$49,843	\$48,025	\$579,839	\$550,725	\$48,320	\$48,786	Dollars
Wastewater Division Expenses	\$27,611	\$ 41,538	\$23,879	\$40,599	\$21,296	\$137,262	\$24,481	\$32,883	\$32,449	\$44,142	\$23,573	\$137,592	\$587,303	\$406,655	\$48,942	\$32,666	Dollars
Water Balance	-\$9,543	-\$1,448	-\$5,321	\$8,256	-\$957	-\$19,533	\$9,694	\$3,378	-\$3,778	\$18,474	\$11,691	-\$7,684	\$3,227	-\$39,770	\$269	-\$1,203	Dollars
Wastewater Balance	\$11,352	\$17,491	\$31,453	\$5,637	\$21,526	-\$95,230	\$25,065	\$18,641	\$14,142	\$5,755	\$26,270	-\$89,566	-\$7,464	\$144,071	-\$622	\$15,816	Dollars

The additional Expense in Sanitary for June and December involved a \$89,349.48 Bi-annual Loan Payment. Operational Expenses were \$47,913 and \$44,891

2013 Ashville Utilities Monthly Operations Report

Description Jan Feb Mar Apr May Jun Jul Aug Sep Oct Nov Dec VID Total Ave Mean Measur Total Gallons Raw Water pumped 16 075 15 169 17 002 16 68 17 389 16 67 17 713 18 41 18 21 18 142 17 136 18 57 2 072 17 144 17 136 Measur Total Gallons Treated: 15 618 14 797 16 21 15 7 16 185 15 16 16 7 15 67 16 7 16 7 16 7 16 7 16 7 Total Gallons Treated: 15 618 14 797 16 21 15 7 16 185 15 16 16 7 15 67 16 7 16 7 16 7 16 7 16 7 Total Gallons Treated: 0.457 0.32 0.792 0.982 1.184 1.503 2.056 1.84 2.307 1.852 2.45 1.825 1.44 1.503 Measur Total Gallons to Waste: 0.547 0.322 0.792 0.982 1.184 1.503 2.056 1.84 2.307 1.852 2.45 1.825 1.44 1.503 Measur Total Gallons to Waste: 0.594 0.528 0.523 0.522 0.522 0.525 0.558 0.586 0.566	Water Division Treatment Plant																
Total Gallons Raw Water Pumped: 16 075 5.169 17.002 16.89 17.369 16.87 17.713 18.41 18.21 18.142 17.136 18.572 207.2 17.14 17.136 MGD Total Gallons Treated: 15.618 14.787 16.21 15.7 16.185 15.67 15.57 15.75 15.756 15.835 15.244 16.122 18.9 15.77 15.7 MGD Total Water Billed 8.427 7.691 7.994 8.034 8.03 8.03 8.52 10.554 8.359 10.346 9.4 7.69 7.690 10.264 8.64 8.359 MGD Total Gallons to Waste: 0.577 0.582 0.524 0.522 0.506 0.		ant															
Total Gallons Treated: 15.618 14.787 16.21 15.7 16.185 15.187 15.657 15.767 15.768 15.835 15.284 16.122 18.89 15.71 15.7 MGD Total Water Billed 8.427 7.691 7.934 8.034 8.03 8.52 10.554 8.359 10.346 9.4 7.69 7.690 102.64 8.46 8.359 MGD Total Gallons to Waste: 0.457 0.382 0.792 0.982 1.184 1.503 2.056 1.84 2.444 2.307 1.852 2.45 18.25 1.44 1.503 MGD Average Daily Treated Water: 0.504 0.528 0.523 0.524 0.522 0.508 0.506 0.518 0.528 0.511 0.51 0.52 6.2 0.52 0.518 MGD Total Chlorine Used: (disinfection) 5.21 286 307 388 337 317 479 421 450 435 400 450 4,821 337 340 400 Average Chlorine usediday: 16.8 10.2 11.8 11.6 10.87 10.57 15.45 13.58 15.14 13 14.5 157.37 12.99 13.6FD Average Chlorine Residual: 0.83 0.39 0.58 0.5 0.28 0.328 0.31 0.48 0.43 0.5 0.39 0.55 5.57 0.46 0.43 Mgallatused Total Saltused: 24.89 25.61 25.73 24.59	Description	Jan	Feb	Mar	Apr	May	Jun	Jul	Aug	Sep	Oct	Nov	Dec	YTD Total	Ave	Mean	Measure
Total Water Billed	Total Gallons Raw Water Pumped:												18.572	207.2			4
Total Gallons to Waste: 0.457 0.382 0.792 0.982 1.184 1.503 2.056 1.84 2.444 2.307 1.852 2.45 18.25 1.44 1.503 MGD	Total Gallons Treated:	15.618	14.787	16.21		16.185	15.167	15.657	16.57	15.766	15.835	15.284	16.122	188.9	15.71	15.7	MGD
Average Daily Treated Water: 0.504 0.528 0.523 0.524 0.522 0.508 0.506 0.518 0.526 0.511 0.51 0.52 6.2 0.52 0.52 0.518 MGD	Total Water Billed	8.427	7.691	7.934	8.034	8.03	8.52	10.554	8.359	10.346		7.69	7.690	102.64	8.64	8.359	MGD
Total Chlorine Used: (disinfection) 521 286 367 358 337 317 479 421 450 435 400 450 4,821 397.36 400 sallons	Total Gallons to Waste:	0.457	0.382	0.792	0.982	1.184	1.503	2.056	1.84	2.444	2.307	1.852	2.45	18.25	1.44	1.503	MGD
Average Chlorine used/day: 16.8 10.2 11.8 11.6 10.87 10.57 15.45 13.58 15 14 13 14.5 157.37 12.99 13 SPD Average Chlorine Residual: 0.83 0.39 0.58 0.5 0.28 0.328 0.31 0.48 0.43 0.5 0.39 0.55 5.57 0.46 0.43 ng/l Total Salt used: 24.88 25.61 25.73 24.59 24.58 47.94 25.5 24.84 19.42 37 24.79 24.97 329.86 27.72 24.89 rons Percentage between Treated & 46.04% 47.99% 51.05% 48.83% 50.39% 43.83% 32.59% 49.55% 34.38% 40.64% 49.69% 52.30% 45.67% 45.64% 45.38% ercentage light of the contraction: Description	Average Daily Treated Water:	0.504	0.528	0.523	0.524	0.522	0.506	0.506	0.518	0.526	0.511	0.51	0.52	6.2	0.52	0.518	MGD
Average Chlorine used/day: 16.8 10.2 11.8 11.6 10.87 10.57 10.57 10.58 10.58 10.10 10.87 10.57 10.58 10.58 10.50 10.48 10.48 10.40 10.50 10.48 10.50 10.40 10.50 10.48 10.50 10.48 10.50 10.48 10.50 10.48 10.50 10.48 10.50 10.48 10.50 10.48 10.50 10.48 10.50 10.40	Total Chlorine Used: (disinfection)	521	286	367	358	337	317	479	421	450	435	400	450	4,821	397.36	400	Gallons
Average Chlorine Residual: 0.83 0.39 0.58 0.5 0.28 0.328 0.31 0.48 0.43 0.5 0.39 0.55 5.57 0.46 0.43 mg/l Total Salt used: 24.89 25.61 25.73 24.59 24.58 47.94 25.5 24.84 19.42 37 24.79 24.97 329.88 27.72 24.88 Tons Percentage between Treated & 46.04% 47.99% 51.05% 48.83% 50.39% 43.83% 32.59% 49.55% 34.88% 40.64% 49.69% 52.30% 45.67% 45.64% 45.38% 67.04% 47.99% 51.05% 48.83% 50.39% 43.83% 32.59% 49.55% 34.88% 40.64% 49.69% 52.30% 45.67% 45.64% 45.38% 67.04% 47.99% 51.05% 48.83% 50.39% 43.83% 32.59% 49.55% 34.88% 40.64% 49.69% 52.30% 45.67% 45.64% 45.38% 67.04% 45.89% 67.04% 45.89% 67.04% 45.89% 67.04% 45.89% 67.04% 45.89% 67.04% 45.89% 67.04% 45.89% 67.04% 45.89% 67.04% 45.89% 67.04% 45.89% 67.04% 45.89% 67.04% 45.89% 67.04% 45.89% 67.04% 45.89% 67.04% 45.89% 67.04% 45.89% 67.04% 47.0		16.8	10.2	11.8	11.6	10.87	10.57	15.45	13.58	15	14	13	14.5	157.37	12.99	13	GPD
Total Salt used: 24.89 25.61 25.73 24.59 24.58 47.94 25.5 24.84 19.42 37 24.79 24.97 329.86 27.72 24.89 70.05 Percentage between Treated & 46.04% 47.99% 51.05% 48.83% 50.39% 43.83% 32.59% 49.55% 34.88% 40.64% 49.69% 52.30% 45.67% 45.64% 45.38% 50.39% 43.83% 32.59% 49.55% 34.88% 40.64% 49.69% 52.30% 45.67% 45.64% 45.38% 50.39% 43.83% 32.59% 49.55% 34.88% 40.64% 49.69% 52.30% 45.67% 45.64% 45.38% 50.39% 43.83% 32.59% 49.55% 34.88% 40.64% 49.69% 52.30% 45.67% 45.64% 45.38% 50.39% 43.83% 32.59% 49.55% 34.88% 40.64% 49.69% 52.30% 45.67% 45.64% 45.38% 50.39% 43.83% 32.59% 49.55% 34.88% 40.64% 49.69% 52.30% 45.67% 45.64% 45.38% 50.39% 43.83% 32.59% 49.55% 34.88% 40.64% 49.69% 52.30% 45.67% 45.64% 45.38% 50.39% 43.83% 32.59% 49.55% 34.88% 40.64% 49.69% 52.30% 45.67% 45.64% 45.38% 50.39% 43.83% 30.03 0.03		0.83	0.39	0.58	0.5	0.28	0.328	0.31	0.48	0.43	0.5	0.39	0.55	5.57	0.46	0.43	mg/l
Percentage between Treated & 46,04% 47,99% 51,05% 48,83% 50,39% 43,83% 32,59% 49,55% 34,38% 40,64% 49,69% 52,30% 45,67% 45,64% 45,38% Percentage in the property of the prop		24.89	25.61	25.73	24.59	24.58	47.94	25.5	24.84	19.42	37	24.79	24.97	329.86	27.72	24.89	Tons
Description Jan Feb Mar Apr May Jun Jul Aug Sep Oct Nov Dec VTD Total Ave Mean Measure Mea		46 0494	47 0004	E1 0E0/	40 0204	50 2004	12 020/	22 5004	40 EE94	2/1 200/	40 6404	40 60%	52 2004	45 6704	4E 6494	4E 200/	Porcontag
Description Jan Feb Mar Apr May Jun Jul Aug Sep Oct Nov Dec YTD Total Ave Mean Measure Mea				31.05%	40.0370	30.3970	+3.03%	32.0970	49.0070	34.30%	40.04%	49.09%	32.30%	40.07%	43.04%	40.30%	prercentag
Average Iron Concentration: 0.4 0.13 0.19 22 18 0.31 0.2 0.09 0.25 0.29 0.24 0.21 42.31 3.53 0.245 mg/l Average Manganese Concentration: 0.03 0.03 0.03 0.03 0.03 0.03 0.03 0.0																	
Average Manganese Concentration: 0.03		Ja								_							
Average Hardness Concentration: 220 190 223 243 144 157 158 194 183 183 250 184 2329 194.08 187 mg/l Average Chlorine Residual: 0.54 0.39 0.51 0.52 0.48 0.38 0.43 0.27 0.56 0.48 0.33 0.43 5.32 0.44 0.455 mg/l Distribution System Description Jan Feb Mar Apr May Jun Jul Aug Sep Oct Nov Dec YTD Total Ave Mean Measure Meters Installed (Radio Read): 5 5 10 11 18 12 5 16 1 2 7 8 100 8.33 7.5 Each New Water Tap Inspections: 1 0 2 1 0 0 0 0 0 0 0 0 0 0 0 0 0 0 0 2 0	Average Iron Concentration:						_	_									
Description Jan Feb Mar Apr May Jun Jul Aug Sep Oct Nov Dec YTD Total Ave Mean Measure Meters Installed (Radio Read): 5 5 10 11 18 12 5 16 1 2 7 8 100 8.33 7.5 Each New Water Tap Inspections: 1 0 2 1 0 0 0 0 0 0 0 0 0	Average Manganese Concentrat						_								_		mg/l
Description Jan Feb Mar Apr May Jun Jul Aug Sep Oct Nov Dec YTD Total Ave Mean Measure Meters Installed (Radio Read): 5 5 10 11 18 12 5 16 1 2 7 8 100 8.33 7.5 Each New Water Tap Inspections: 1 0 2 1 0 0 0 0 0 0 0 0 0	Average Hardness Concentration													232	9 194.0	187	mg/l
Description Jan Feb Mar Apr May Jun Jul Aug Sep Oct Nov Dec TID Total Ave Mean Measure Meters Installed (Radio Read): 5 5 10 11 18 12 5 16 1 2 7 8 100 8.33 7.5 Each New Water Tap Inspections: 1 0 2 1 0 0 0 0 0 0 0 0 0	Average Chlorine Residual:	(0.54	.39 0.	51 0.	52 0.4	8 0.3	8 0.4	3 0.2	7 0.5	6 0.4	0.33	0.43	5.3	2 0.4	14 0.455	mg/l
Meters Installed (Radio Read): 5 5 10 11 18 12 5 16 1 2 7 8 100 8.33 7.5 Each New Water Tap Inspections: 1 0 2 1 0 <	Distribution Sy	stem															
New Water Tap Inspections: 1 0 2 1 0 </th <th>Description</th> <th>Jan</th> <th>Feb</th> <th>Mar</th> <th>Apr</th> <th>May</th> <th>Jun</th> <th>Jul</th> <th>Aug</th> <th>Sep</th> <th>Oct</th> <th>Nov</th> <th>Dec</th> <th>c YTD Tot</th> <th>al Ave</th> <th>Mean I</th> <th>Measure</th>	Description	Jan	Feb	Mar	Apr	May	Jun	Jul	Aug	Sep	Oct	Nov	Dec	c YTD Tot	al Ave	Mean I	Measure
Meter Inspections 0	Meters Installed (Radio Read):	5	5 5	10	11	18	12	2	5 1	6	1	2	7	8 10	0 8.33	7.5	Each
Final Reads: 6 4 8 14 8 8 9 11 9 4 3 3 3 87 7.25 8 Each Meter Check Reread: 5 6 3 1 1 1 0 3 6 1 6 1 1 34 2.83 2 Each Water Shut-offs Delivered 103 78 62 75 86 90 98 90 90 90 76 96 1034 86.17 90 Each Water Shut-offs: 4 5 10 7 2 6 6 8 2 4 6 6 6 65.50 6 Each Water Turn On's: 2 4 8 6 3 1 2 3 6 4 6 2 47 3.92 3.5 Each Curb Box Repairs: 0 0 0 0 0 2 2 2 0 6 6 2 1 2 2 1 1.75 1.5 Each Main Value Repairs 1 0 0 0 0 0 2 2 0 1 0 0 0 0 4 0.33 0 Line Locates: 1 0 4 1 0 0 1 1 0 0 0 0 8 0.67 0 Each Customer Service: 1 5 1 3 5 1 1 2 1 4 1 2 27 2.25 1.5 Each Water Breaks: 1 0 1 1 1 1 0 1 0 3 0 1 0 9 0.75 1 Each Blue Tags Delivered 1 5 0 0 0 0 2 2 2 0 4 0.33 0 Each Silve Tags Delivered 1 5 0 0 0 0 2 2 2 0 4 0.33 0 Each Blue Tags Delivered 1 5 0 0 0 0 2 2 2 0 4 0.33 0 Each Fire Hydrant Repair 0 0 1 0 0 2 0 0 0 0 0 0 0 0 0 0 0 0 0 0	New Water Tap Inspections:	1			2 1								0			0	Each
Meter Check Reread: 5 6 3 1 1 0 3 6 1 6 1 1 34 2.83 2 Each Water Shut-offs: 103 78 62 75 86 90 98 90 90 90 76 96 1034 86.17 90 Each Water Shut-offs: 4 5 10 7 2 6 6 8 2 4 6 6 66 6 6 6 6 6 6 6 6 6 6 6 6 6 6 6 2 1 2 2 3.5 Each Curb Box Repairs: 0 0 0 0 0 2 2 0 6 6 2 1 2 2 1.5 Each Main Value Repairs 1 0 0 0 0 0 0 0 0 <td< th=""><th></th><th></th><th></th><th></th><th></th><th></th><th></th><th></th><th></th><th></th><th></th><th>_</th><th></th><th></th><th></th><th>-</th><th></th></td<>												_				-	
Water Shut-offs Delivered 103 78 62 75 86 90 98 90 90 76 96 1034 86.17 90 Each Water Shut-offs: 4 5 10 7 2 6 6 8 2 4 6 6 66 5.50 6 Each Water Turn On's: 2 4 8 6 3 1 2 3 6 4 6 2 47 3.92 3.5 Each Curb Box Repairs: 0 0 0 0 2 2 0 6 6 2 1 2 21 1.75 1.5 Each Main Value Repairs 1 0						_	_	_	_	_	_	_	-				
Water Shut-offs: 4 5 10 7 2 6 6 8 2 4 6 6 5.50 6 Each Water Turn On's: 2 4 8 6 3 1 2 3 6 4 6 2 47 3.92 3.5 Each Curb Box Repairs: 0 0 0 0 2 2 0 6 6 2 1 2 21 1.75 1.5 Each Main Value Repairs 1 0																	
Water Turn On's: 2 4 8 6 3 1 2 3 6 4 6 2 47 3.92 3.5 Each Curb Box Repairs: 0 0 0 0 2 2 0 6 6 2 1 2 21 1.75 1.5 Each Main Value Repairs: 1 0 0 0 0 0 0 4 0.33 0 1 0 0 4 0.33 0 0 1 0																	
Curb Box Repairs: 0 0 0 0 2 2 0 6 6 2 1 2 21 1.75 1,5 Each Main Value Repairs 1 0 0 0 0 0 0 0 0 0 4 0.33 0 Line Locates: 1 0 4 1 0 0 1 1 0 0 0 0 0 8 0.67 0 Each Customer Service: 1 5 1 3 5 1 1 2 1 4 1 2 27 2.25 1.5 Each Water Breaks: 1 0 1 1 0 3 0 1 0 9 0.75 1 Each Blue Tags Delivered 1 5 0 0 0 0 0 0 0 0 0 0 0 0 <td< th=""><th></th><th>_</th><th></th><th></th><th></th><th></th><th></th><th></th><th></th><th></th><th></th><th></th><th></th><th></th><th></th><th></th><th></th></td<>		_															
Main Value Repairs 1 0 0 0 0 0 2 0 1 0 0 4 0.33 0 Line Locates: 1 0 4 1 0 0 1 1 0 0 0 0 8 0.67 0 Each Customer Service: 1 5 1 3 5 1 1 2 1 4 1 2 27 2.25 1.5 Each Water Breaks: 1 0 1 1 0 3 0 1 0 9 0.75 1 Each Blue Tags Delivered 1 5 0 <th></th> <th>_</th> <th>_</th> <th></th> <th>_</th> <th>_</th> <th>_</th> <th>_</th> <th>_</th> <th>_</th> <th></th> <th>_</th> <th>1</th> <th></th> <th></th> <th></th> <th></th>		_	_		_	_	_	_	_	_		_	1				
Line Locates: 1 0 4 1 0 0 1 1 0 0 0 8 0,67 0 Each Customer Service: 1 5 1 3 5 1 1 2 1 4 1 2 27 2.25 1.5 Each Water Breaks: 1 0 1 1 0 3 0 1 0 9 0.75 1 Each Blue Tags Delivered 1 5 0		_	_									_	1				Lacii
Customer Service: 1 5 1 3 5 1 1 2 1 4 1 2 27 2.25 1.5 Each Water Breaks: 1 0 1 1 0 1 0 3 0 1 0 9 0.75 1 Each Blue Tags Delivered 1 5 0 <th></th> <th>1</th> <th></th> <th></th> <th>_</th> <th>_</th> <th></th> <th>_</th> <th></th> <th></th> <th></th> <th></th> <th></th> <th></th> <th></th> <th>$\overline{}$</th> <th>Each</th>		1			_	_		_								$\overline{}$	Each
Water Breaks: 1 0 1 1 0 1 0 3 0 1 0 9 0.75 1 Each Blue Tags Delivered 1 5 0 0 0 0 0 6 1.00 0 Each Backflow Surveys 0 0 0 0 0 0 0 2 2 0 4 0.33 0 Each Fire Hydrant Repair 0 0 1 0 0 2 0 <th>Customer Service:</th> <th>1</th> <th></th> <th></th> <th>_</th> <th>_</th> <th>_</th> <th></th> <th>1</th> <th>_</th> <th>_</th> <th>_</th> <th>_</th> <th></th> <th></th> <th></th> <th></th>	Customer Service:	1			_	_	_		1	_	_	_	_				
Backflow Surveys 0 0 0 0 0 0 0 0 2 2 0 4 0.33 0 Each Fire Hydrant Repair 0 0 1 0 0 2 0 0 0 0 0 3 0.25 0 Each	Water Breaks:	1	_	_	_	_		0	_			-	1			_	
Fire Hydrant Repair 0 0 1 0 0 2 0 0 0 0 0 0 3 0.25 0 Each	Blue Tags Delivered								1	5	0	0	0	0	6 1.00	0	Each
		0) () () (0	(0	0	0	0	2	2	0	4 0.33		
Total # Work Orders Completed: 130 107 110 120 128 122 129 148 120 118 104 120 1456 121 33 120 Each	Fire Hydrant Repair				_	_	_					_					
.55 101 110 120 120 120 120 110 101 120 1400 121.00 120	Total # Work Orders Completed:	130	107	110	120	128	122	2 12	9 14	8 12	20 1	18 10	1 1	20 145	6 121.33	120	Each

Wastewater Division

Treatment Plant

Description	Jan	Feb	Mar	Apr	May	Jun	Jul	Aug	Sep	Oct	Nov	Dec	YTD Total	Ave	Mean	Measure
Total Rainfall:	2.97	1.49	2.21	3.18	2.37	7.22	3.7	2.89	2.74	3.18	3.67	3.91	39.53	3.29	3.08	Inches
Total Gallons Treated	12.55	11.245	16.283	13.663	13.329	11.158	11.426	9.892	9.19	9.787	10.879	15.909	145.311	12.11	11.34	MGD
Average Daily Treated Water:	0.389	0.402	0.525	0.455	0.365	0.372	0.379	0.309	0.306	0.316	0.363	0.513	4.694	0.39	0.38	MGD
Total Chlorine Used: (disinfection)	0	0	0	0	310	300	310	310	300	310	0	0	1840	153.33	150.00	Gallons
Average Chlorine used/day:	0	0	0	0	10	10	10	10	10	10	0	0	60	5.00	5.00	GPD
Average Chlorine Residual:	0	0	0	0	0.027	0.028	0.024	0.025	0.024	0.015	0	0	0.143	0.01	0.01	mg/l
Total Thiosulfate Used for Dechlor:	0	0	0	0	3100	3000	3100	3100	3100	3100	0	0	18500	1541.67	1500.00	lbs
Average Thiosulfate Used /Day:	0	0	0	0	100	100	100	100	100	100	0	0	600	50.00	50.00	lbs
Average Raw (inflow) CBOD/Day:	476.91	553.19	522.17	519.87	493.91	620.5	407.36	399.44	484.89	596.27	424.97	787.23	6286.71	523.89	506.89	lbs/day
Average CBOD removed/Day:	463.12	540.62	506.3	506.11	474.12	579.78	363.11	360.14	441.51	562.01	423.43	768.88	5989.13	499.09	490.12	lbs/day
% Removed CBOD:	97.11	97.73	96.96	97.35	89.79	93.44	89.14	90.16	91.05	94.25	99.64	97.67	1134.29	94.52	95.61	%
Average Raw Total Suspended Solids:	558.01	620.25	582.34	656.48	576.1	732.19	582.39	792.14	772.6	1191.88	658.84	1253.58	8976.8	748.07	657.66	lbs/day
Average TSS Removed/Day:	545.84	605.58	569.2	638.93	562.79	721.72	572.91	784.72	763.35	1180.68	644.08	1233.26	8823.06	735.26	641.51	lbs/day
% Removed TSS:	97.82	97.63	97.74	97.33	97.69	98.57	99.89	99.06	98.80%	94.00%	97.76%	98.38	887.0156	73.92	97.72	%
Average Daily Dissolved Oxygen:	9.96	10.77	9.07	7.29	8.53	8.32	8.08	7.73	7.61	8.21	8.425	8.19	102.185	8.52	8.27	mg/l
Total Sludge Wasted to Digester:	203,600	156,060	37,670	8000	136,280	283,700	146,470	133,410	217,490	116,410	236,630	80,490	1,756,210	146,351	141,375	Gallons
Total Sludge Land Applied	4.53	0	0	6.92	20.33	0	3.05	0	5.91	0	0	0	40.74	3.40	0.00	Dry Tons
Sludge removed to other facility	0	52,000	28,000	0	0	0	0	0	16,000	0	0	0	96,000	8,000.00	0.00	Gallons

Stream Conditions

Description	Jan	Feb	Mar	Apr	May	Jun	Jul	Aug	Sep	Oct	Nov	Dec	YTD Total	Ave	Mean	Measure
Up Stream Dissolved Oxygen:	14	15	10.1	7.6	9.6	7.6	8.9	7.2	8.2	7.4	10.5	12.5	118.6	9.88	9.25	mg/l
Up Stream pH:	8.4	8	8.5	8.2	8.8	7.8	7.9	8.1	8.2	8.2	7.1	6.9	96.1	8.01	8.15	s.u.
Up Stream Temperature:	2	6	10	17	23	20	23	22	17	19	12	7	178	14.83	17.00	С
Down Stream Dissolved Oxygen:	14	14	12.1	7.5	9.1	8.32	6.7	7.2	8.3	7.3	10.3	12.4	117.22	9.77	8.71	mg/l
Down Stream pH:	8.4	8	8.5	8.2	8.6	7.8	7.8	7.9	8.2	8.2	7.2	7	95.8	7.98	8.10	s.u.
Down Stream Temperature	4	6	11	18	22	20	23	22	18	19	13	8	184	15.33	18.00	С

Collection System

Description	Jan	Feb	Mar	Apr	May	Jun	Jul	Aug	Sep	Oct	Nov	Dec	YTD Total	Ave	Mean	Measure
New Taps:	1	1	0	0	0	0	0	0	0	1	0	0	3	0.25	0	Each
Collection Maintenance Calls:	0	7	2	2	2	1	1	0	0	2	0	2	19	1.5833	1.5	Each
Located Sewer Taps	0	0	0	0	0	0	0	3	0	0	0	0	3	0.25	0	Each



The Village of Ashville provides many public services